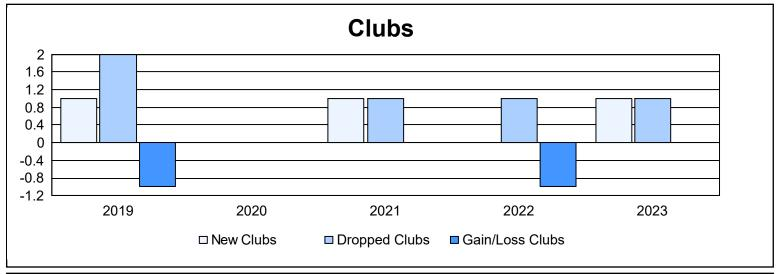
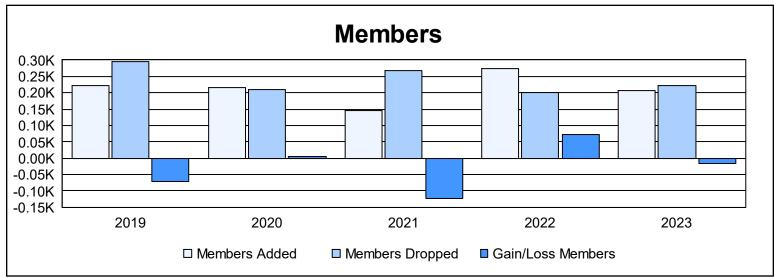
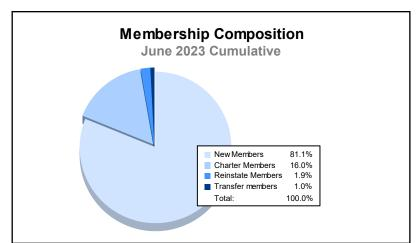
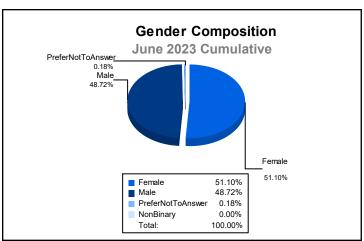
District 4 L4 As of June 2023 Cumulative

Year	New Clubs	Dropped Clubs	Gain/ Loss Clubs	New Members	Charter Members	Reinstate Members	Transfer Members	Total Member Added	Total Members Dropped	Gain/ Loss Members
2018-2019	1	2	-1	178	24	13	8	223	295	-72
2019-2020	0	0	0	196	0	12	7	215	210	5
2020-2021	1	1	0	107	28	7	3	145	268	-123
2021-2022	0	1	-1	240	3	13	17	273	202	71
2022-2023	1	1	0	167	33	4	2	206	221	-15
Average	1	1	0	178	18	10	7	212	239	-27









MBR0065 Page 2 of 2 5/10/2024 0:26:39PM